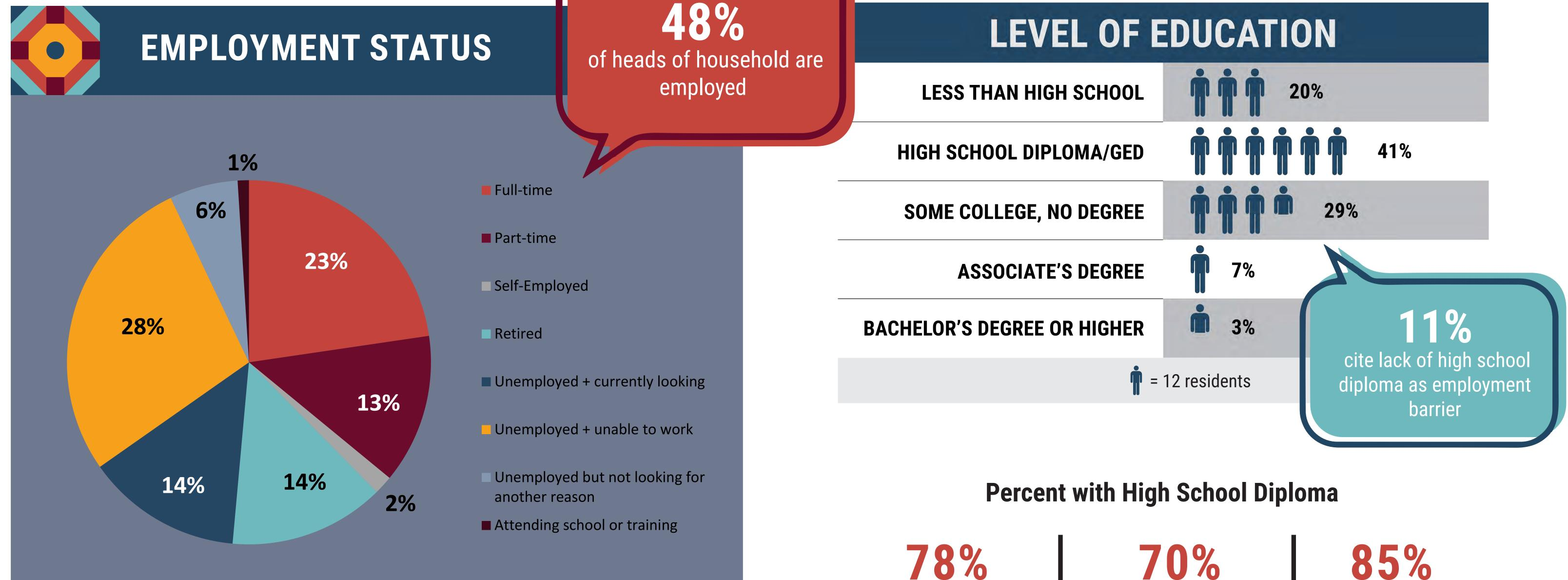
# **Existing Conditions at Marble Manor INCOME & EMPLOYMENT**

Median Income





Marble Manor Historic Westside Las Vegas



- Affordable childcare is the #1 employment barrier. **>>**
- Despite the need, only 45% are aware of childcare/early  $\gg$ learning programs and only 10% have used this service in the past year.
- Class on how to start your own business (26%).



### **Challenges in Finding and Keeping Work**







# Existing Conditions at Marble Manor YOUTH & EDUCATION

## **POPULATION UNDER 18**

**56%** Marble Manor

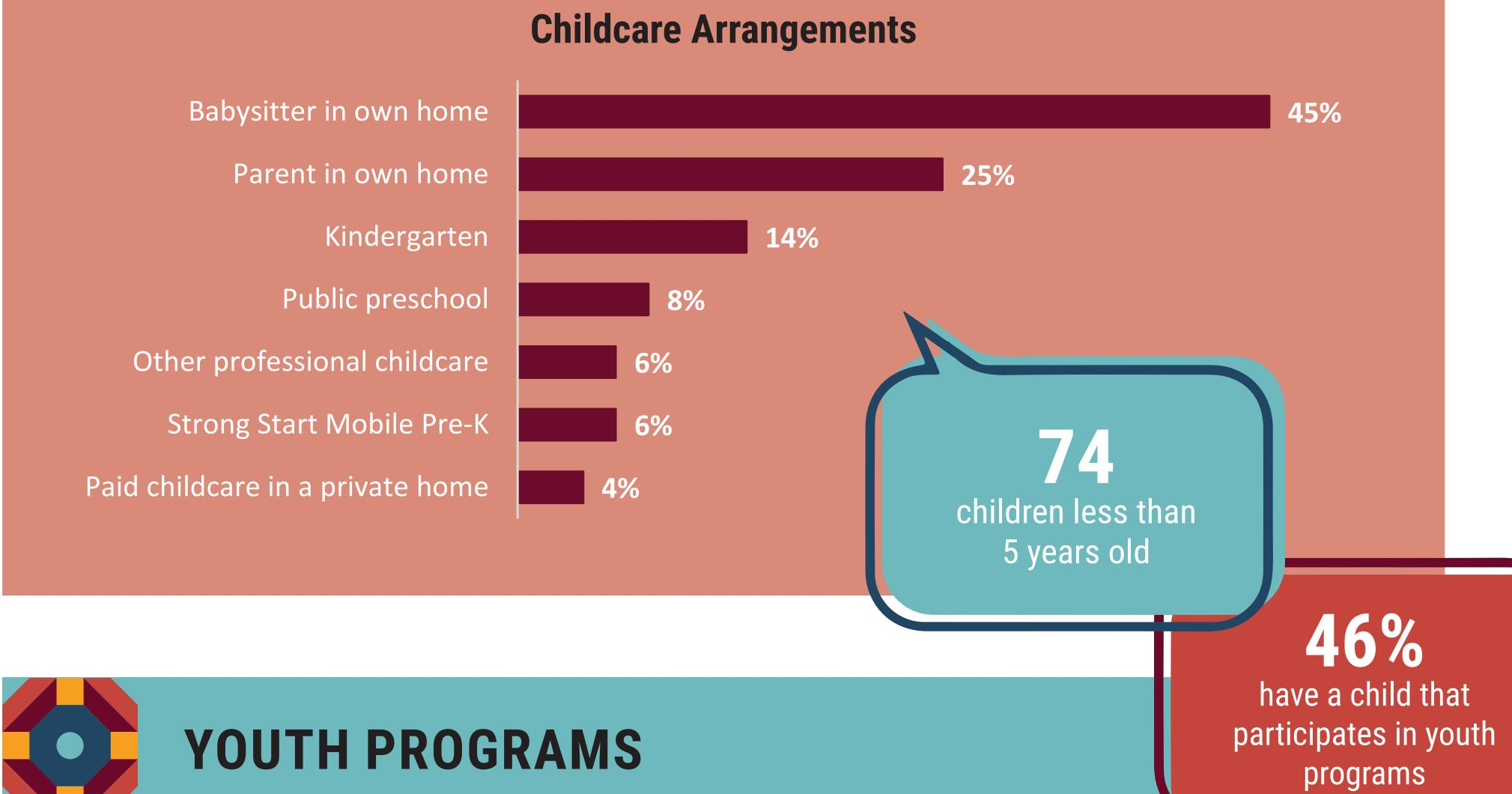
**28%** Historic Westside

**24%** Las Vegas

72% of households have children







## **PARENT ENGAGEMENT**

## 28%

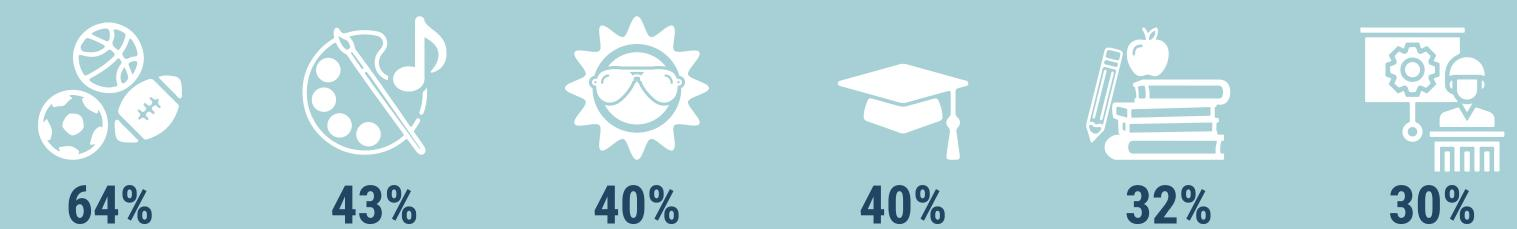
# of parents participate in PTA or other school activities

- » 312 school-age children at Marble Manor.
- » 49% of parents feel welcome at school, but the following would increase participation:
  - » 13% More convenient times
  - » 9% Culturally relevant programs
  - » 5% Transportation» 5% Childcare

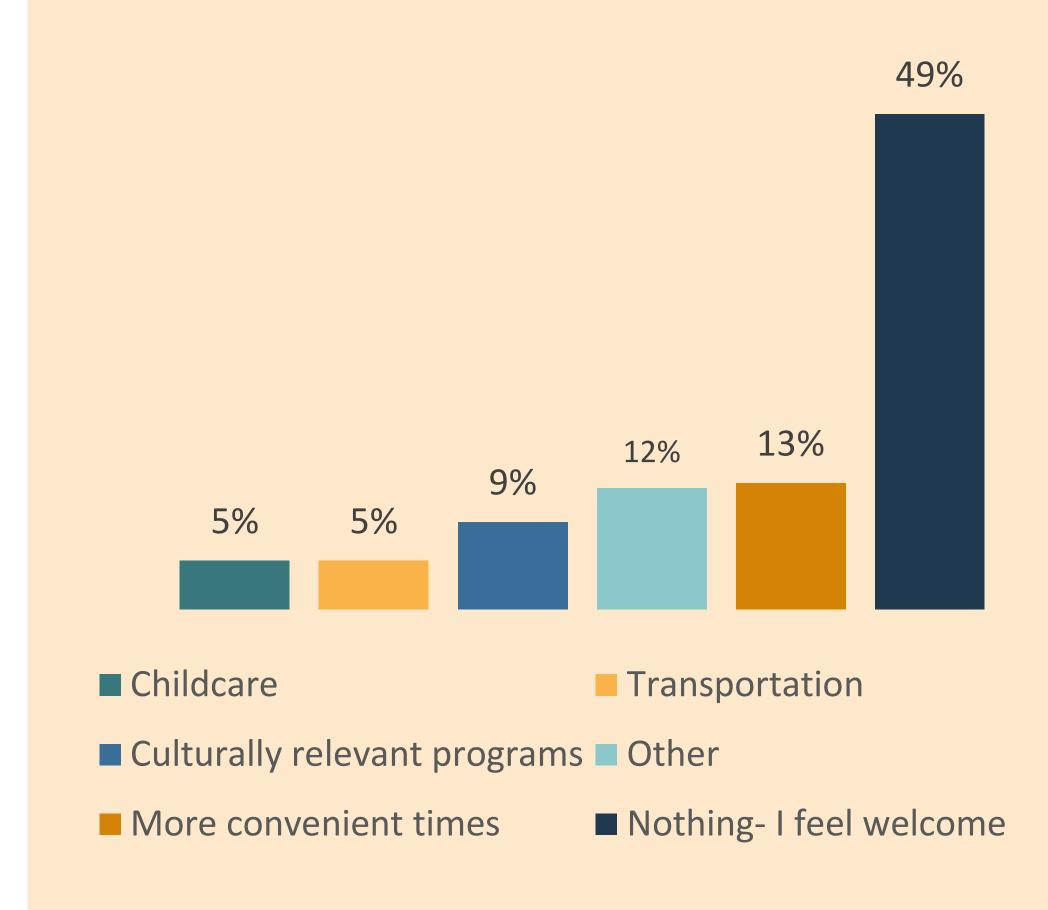


- » The most popular programs are:
  - » 22% Youth sports leagues
  - » 16% Non-sport school-based after school activities
  - » **16%** Tutoring or academic support programs
- » Most common barriers to participation are:
  - » Concerns about safety (16%)
  - » Programs cost too much (15%)
  - » Hours/schedule (12%)
- » Youth programming (24%) was among the top services needed at this time.

### **Interest in Future Participation in Youth Programs**



## What would make you feel more welcome at your child's school?

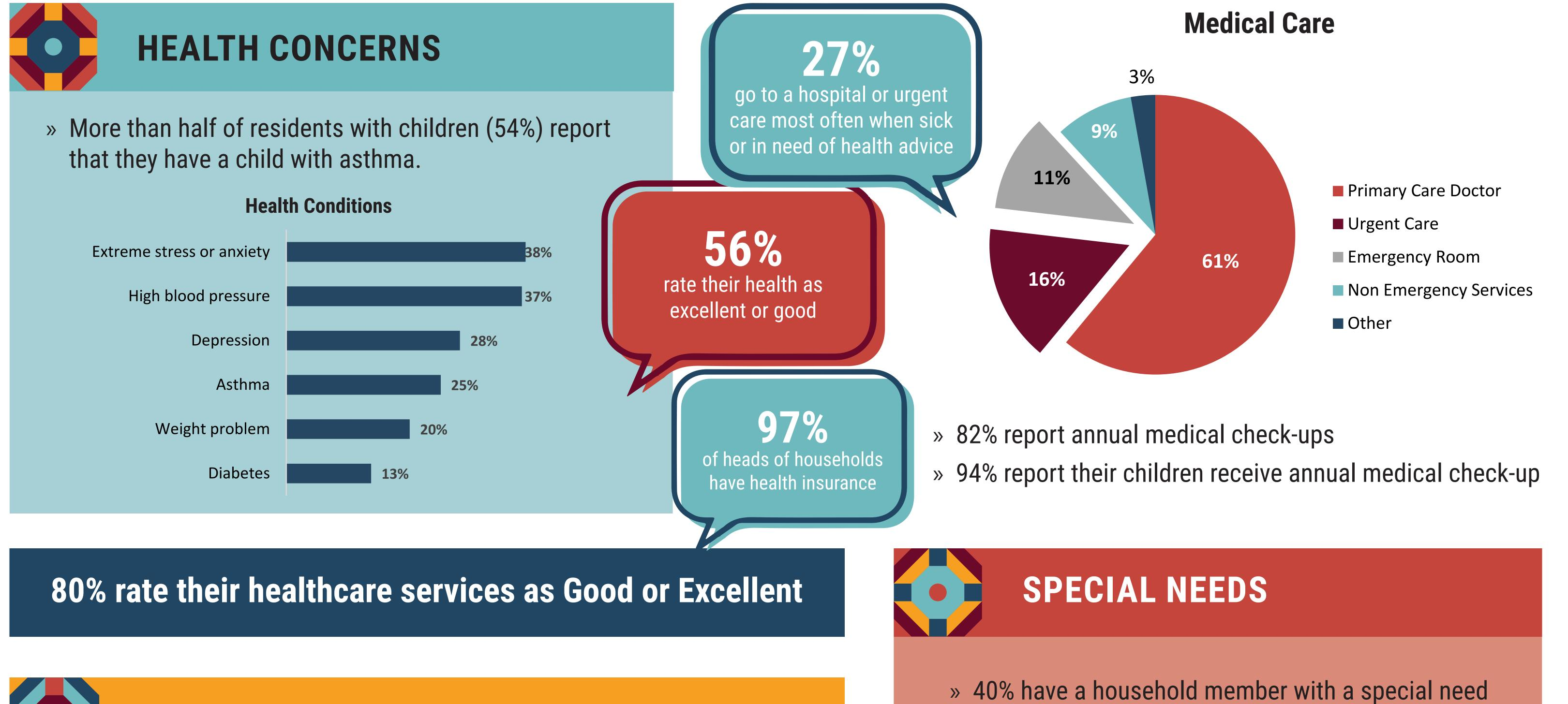


sports &arts & musicsummercollegetutoring /jobrecreationprogramcampprepsupporttraining

# **Existing Conditions at Marble Manor** HEALTH & SPECIAL NEEDS

88% face no challenges accessing quality affordable health care











Dental services is the greatest unmet health need (30%).



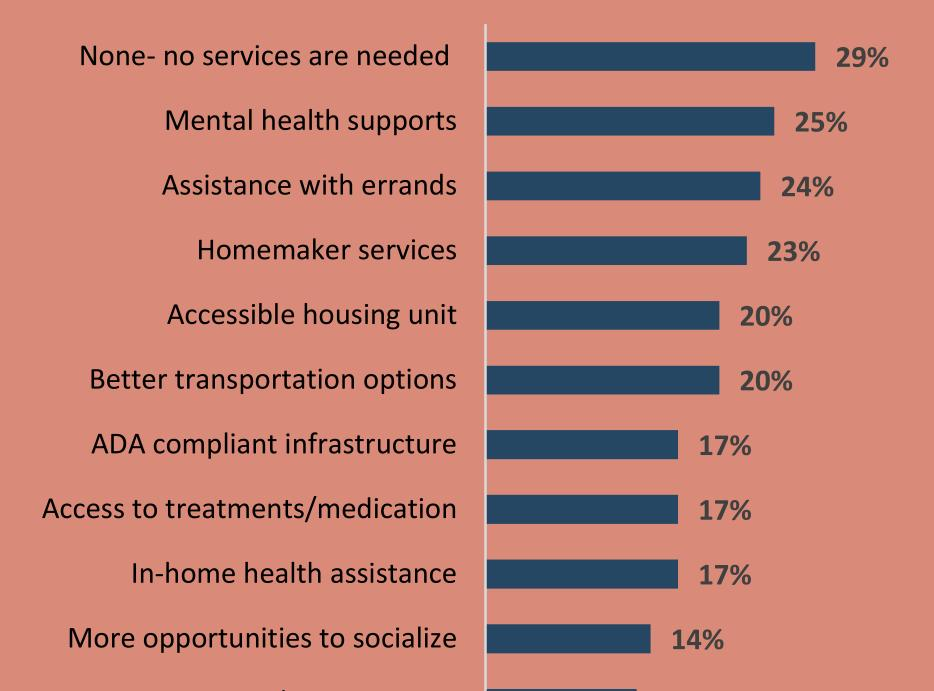
Among those who face challenges, cost (51%) was the #1 issue



- » Grocery store/Supermarket (83%) and Farmers market (79%) were identified as the most needed amenities in the neighborhood.
- » Residents travel to Smith's (37%) or Walmart (31%) most frequently to do their grocery shopping.
- » Food distribution was the #1 service used in the last year (26%)

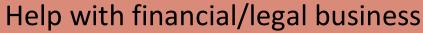
- » 37% need special features in a new unit:
  - » **25%** physical accessibility
  - » **13%** hearing accessibility
  - » 8% visual accessibility

## **Services for residents with disabilities**



13%

» Cost (21%) and the low quality of fruits/veggies in local stores (18%) are a barrier to healthy eating



# Existing Conditions at Marble Manor PUBLIC SAFETY

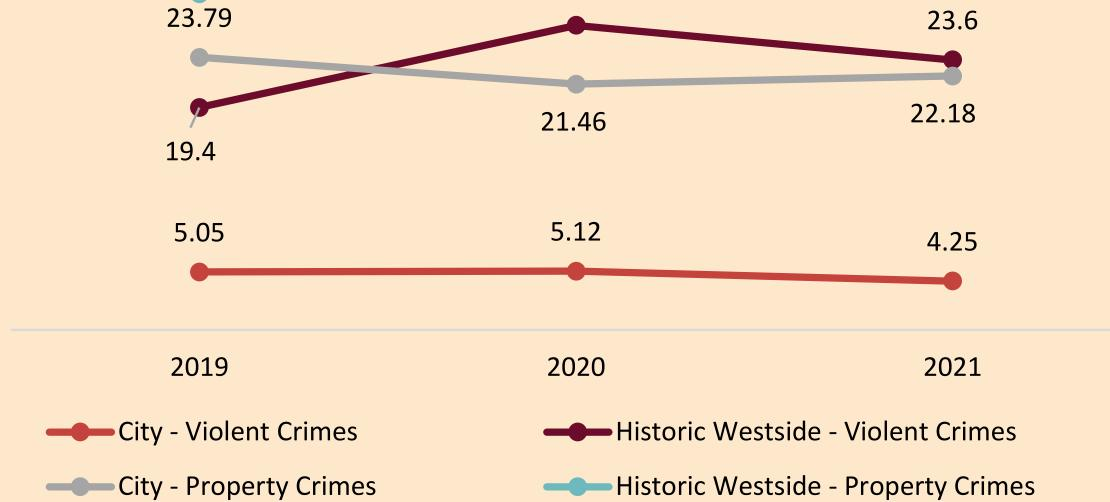


### **Crime Rates Per 1000 Residents**



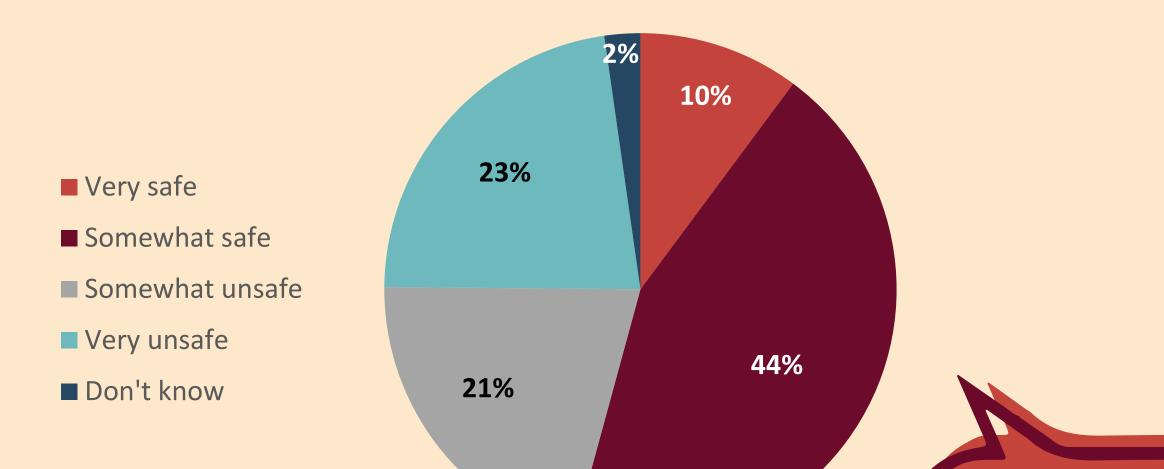


- » 62% report having been helped by the police
- » 60% feel safe providing information to the police
- » 50% feel that police treat people like them with respect



Source of UCR Part 1 Crime Count: Las Vegas Metro Police Department Source of Population Count: Clark County GILIS July 2020 Population Estimate

## How safe is the neighborhood?



### I see the police as a resource to call when I need assistance.

21%	49%	12%	14%	4%	
Strongly Agree	Agree		Disagree		

### I would work with Las Vegas police to address neighborhood problems.

20%	34%	16%	25%	6%
Strongly Agree	Agree		Disagree S	

### I have felt threatened by the police.

6%	19%	13%	43%	19%
Strongly Agree	Agree		Disagree	Strongly Disagree

44% feel unsafe in the neighborhood

40%	44% feel unsafe in the neighborhood
say that crime oc frequently in the neighborhood (1-2x	ne
	Address barriers to economic opportunities 37%
» Many residents with children perceive walking to and from	More community building events/activities 37%
school/bus (44%), traveling on the school bus (34%) or while at school (29%) as unsafe.	Improved sanitation and trash pick-up 36%
	Frequent or visible police patrols 34%
How likely are you to let your child play outside in the neighborhood?	Community Violence Intervention strategies 34%
	Quality lighting 30%
Very unlikely 38%	Community-led Safety Programs 26%
Somewhat unlikely 13%	Youth advocacy activities 26%
	Self-defense training 24%



51% are unlikely to let their child play outside in the neighborhood

### Better access to mental health services

19%

# Existing Conditions at Marble Manor HOUSING & RELOCATION

# RELOCATION

If relocation is deemed necessary for redevelopment **83% OF RESIDENTS PREFER TO MOVE TO A PRIVATELY OWNED UNIT** with a Section 8 Voucher in one of the following locations

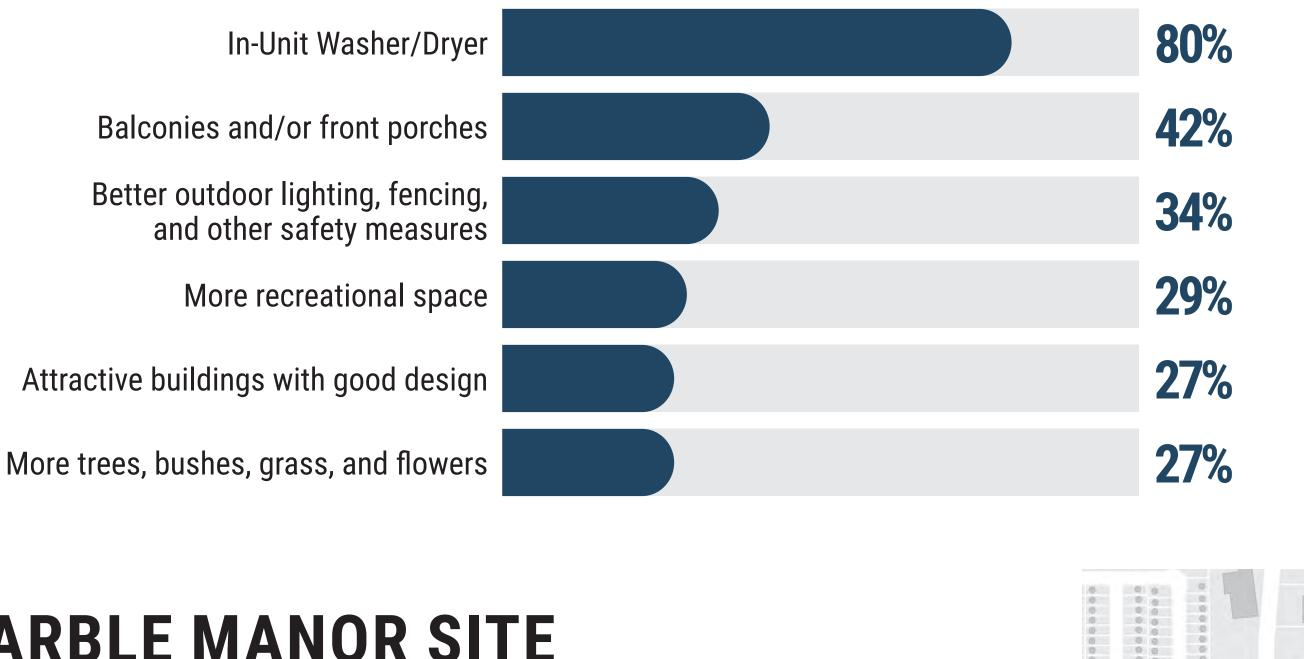
» The repetitive, one-story buildings of Marble Manor are organized along wide and mostly unlined streets with little landscaping in the pedestrian

**PHOTOS OF EXISTING HOUSING** 





## **DESIRED PHYSICAL IMPROVEMENTS**

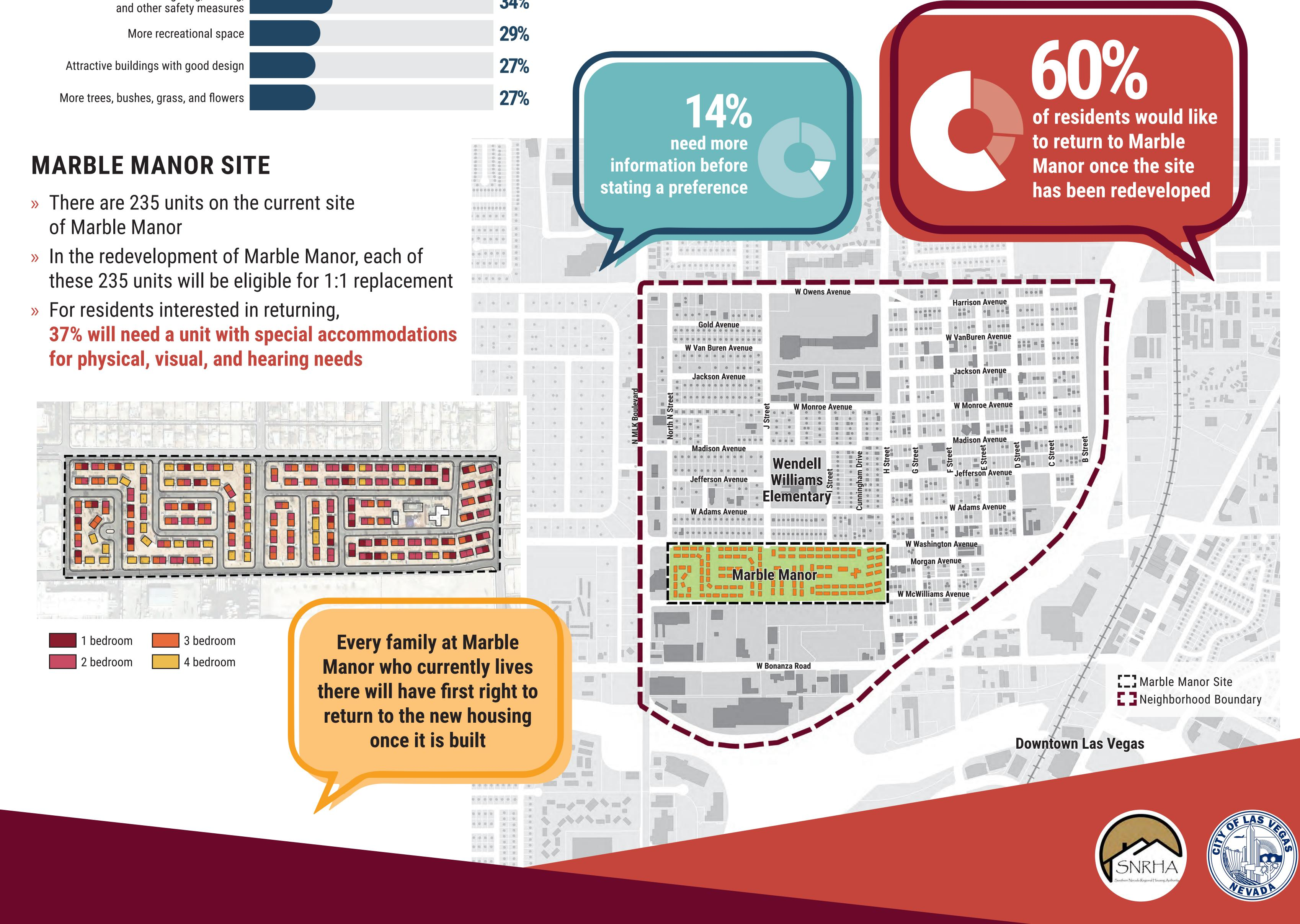


### realm

- » Due to the region's hot and dry climate, shading must be provided throughout the neighborhood
- » Parking for vehicles is located on small driveways in front yards and trash collection occurs along the streets and not hidden behind buildings or along alleys



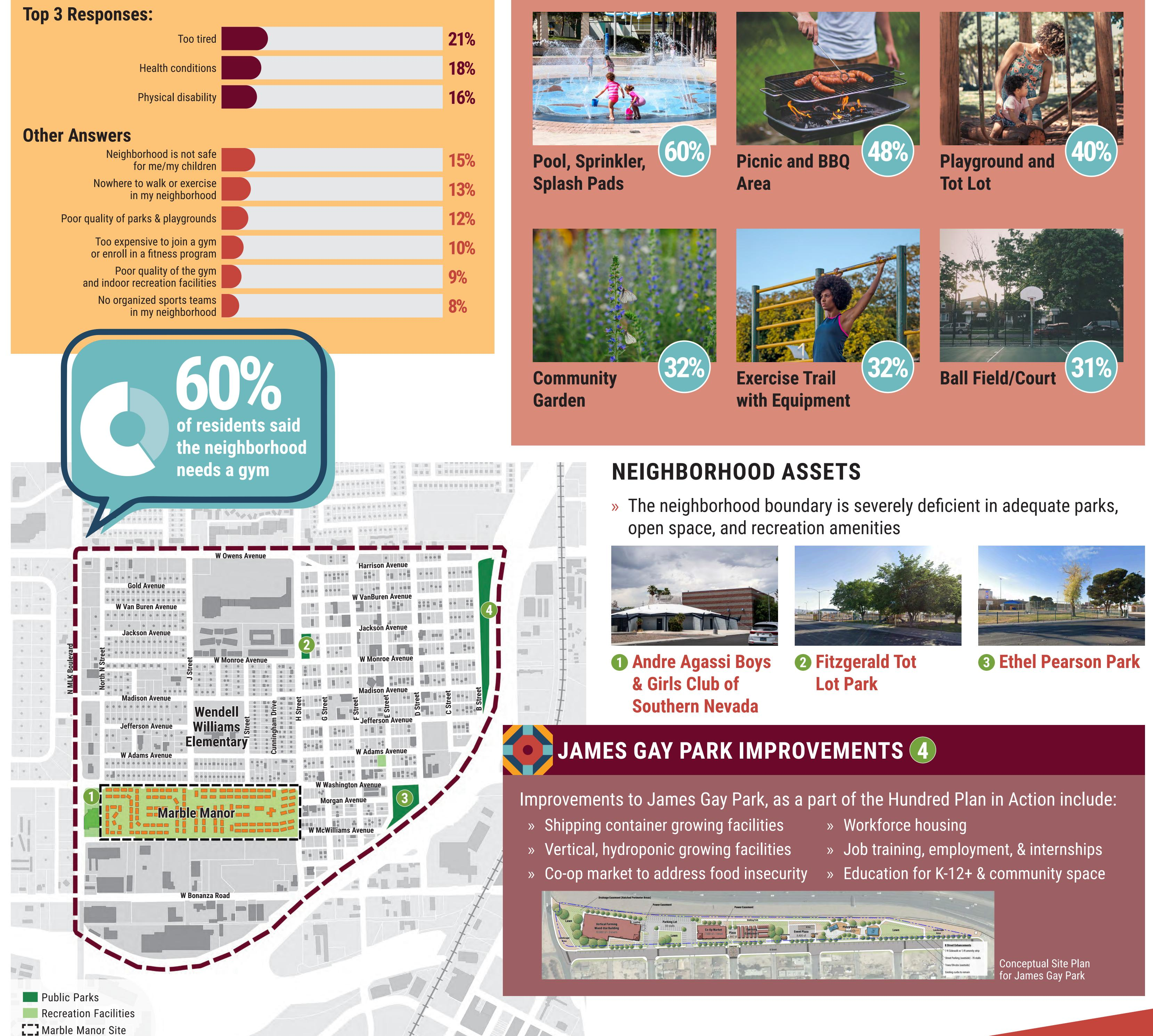




# Existing & Desired Amenities PARKS & RECREATION

# WHAT IS KEEPING YOU FROM BEING PHYSICALLY ACTIVE?

Neighborhood Boundary























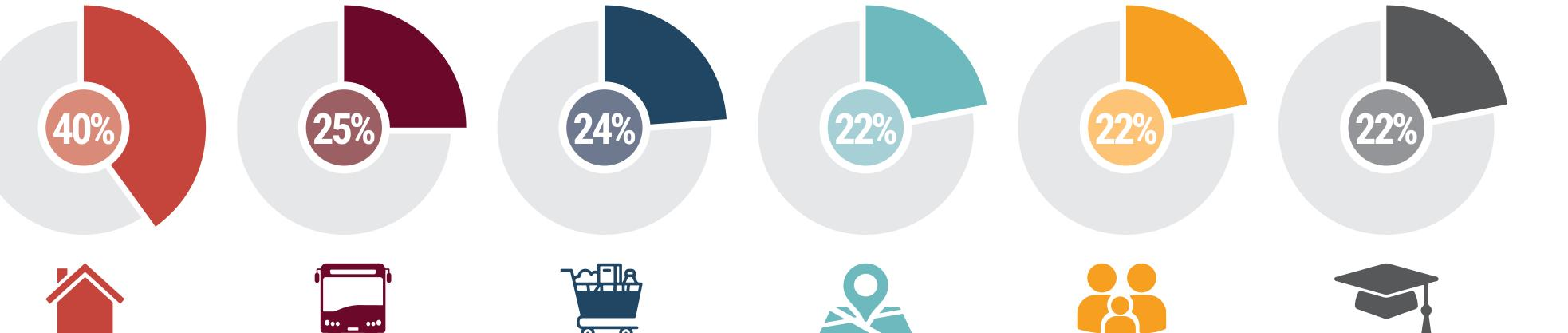


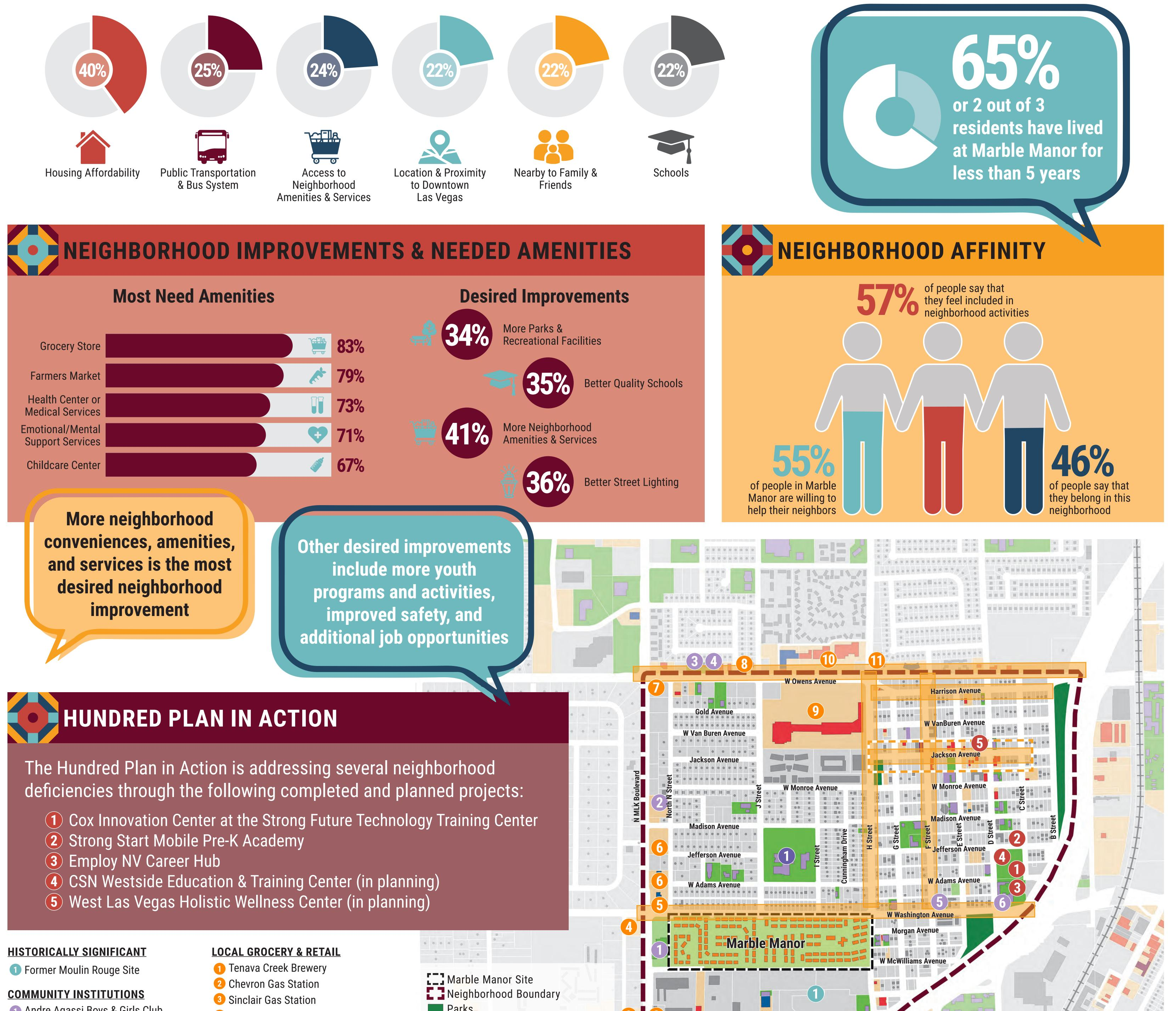
**Downtown Las Vegas** 



# Most Loved Aspects & Desired Improvements NEIGHBORHOOD

## **MOST LIKED ASPECTS OF THE HISTORIC WESTSIDE**





1 Andre Agassi Boys & Girls Club 2 Ruffin Family Clinic 3 Acelero Learning Clark County 4 Building Resilience Community Center 5 Youth with a Mission 6 Historic Westside School

Parks Institutional Land W Bonanza Road Institutions **Recreational Land Recreational Facilities Commercial & Industrial Land** Commercial Buildings **Downtown Las Vegas** Office Buildings Hundred Plan in Action Street Improvements . . . . . . . . . . . . . . . . ............. ............. .............

SNRHA

**COMMUNITY SCHOOLS 1** Wendell Williams Elementary

4 7-Eleven **5** Bank of America 6 MLK Plaza **7** Z Mart Owens Avenue Strip Mall **9** Edmond Town Center 10 Nucleus Plaza Bells Market & Gas

.........

# Reliability, Access, and Getting Around the Neighborhood TRANSPORTATION


## HOW OFTEN DO YOU AND YOUR HOUSEHOLD USE EACH **MODE OF TRANSPORTATION?**






14% of people would like more public transit and mobility options


## • **WALKING AROUND**







## **RIDING PUBLIC TRANSIT**



of people rely on

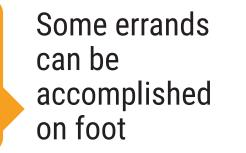
riding public transit 🙄-🙄



## **MARBLE MANOR WALK SCORE** Marble Manor is considered **Somewhat Walkable and**

**Bikeable**, with **Some Access to Transit** 









There is minimal bike infrastructure available

## HUNDRED PLAN **INFRASTRUCTURE PHASING**



» The City of Las Vegas has a 5-year, \$81 million Infrastructure Investment Plan, including walkable street improvements to several streets in the Westside neighborhood

